

# Washington State Data Snapshot

August 2006



# Registered Nurses (RNs)

Registered nurses (RNs) in Washington State are licensed through the State Department of Health. The following Washington statistics were calculated based on data from these license files, which contain licensee name, mailing address, age, and gender. No information is currently available on other licensee demographic or practice characteristics (e.g., no data are available regarding race/ethnicity or employment status).

Washington RN Licenses, 2006	
Total active RN licenses*	71,048 58,356 (82.1%)
With Washington addresses† With Oregon addresses†	2,610 (3.7%)
With Idaho addresses†	1,256 (1.8%)
Actively licensed RNs with advanced practice licenses and Washington addresses	3,150 (4.4%)
* Accessed from licensing files August 2006.	

† Age 18 through 75.

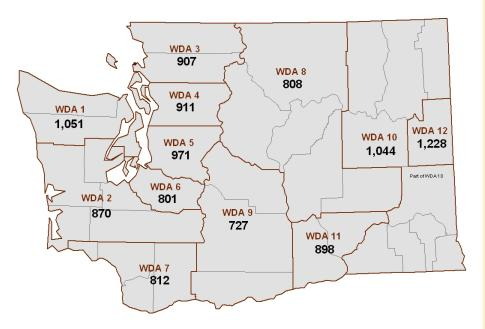
## RNs with Active Licenses per 100,000 Population

Washington (2006) 925 U.S. (2004) 991

### Number of RNs with active licenses by WDA

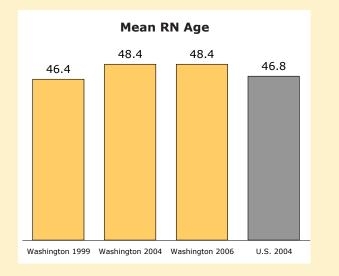
1	3,556
2	3,873
3	3,551
4	6,011
5	17,533
6	6,099
7	4,108
8	1,960
9	2,171
10	2,074
11	2,000
12	5,420

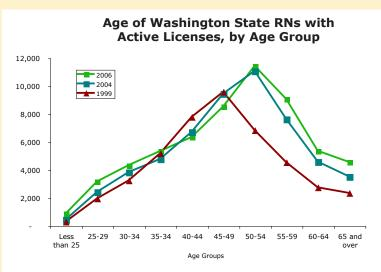
### Washington RNs with Active Licenses per 100,000 Population by Workforce Development Area (WDA)\*

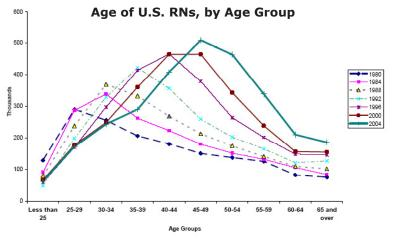


\* Location determined by license mailing address.

## **RN** Age







### For more information:

University of Washington WWAMI Center for Health Workforce Studies Sue Skillman, Deputy Director 206-543-3557 skillman@u.washington.edu http://depts.washington.edu/uwchws/

Washington Center for Nursing

Linda Tieman, Executive Director

http://www.wacenterfornursing.org/

206-281-2978

tiemal@spu.edu

The analyses for this report were conducted by the University of Washington Center for Health Workforce Studies with funding from the Washington Center for Nursing through Department of Health Grant #N14191.

#### **Data Sources:**

**Funding:** 

Washington State RN data are from the Washington State Department of Health, Health Professions Licensing Data System, 2006 (August), 2004, and 1999.

All data for U.S. RNs are from the 2004 National Sample Survey of Registered Nurses. (Health Resources and Services Administration [2004]. The Registered Nurse Population: National Sample Survey of Registered Nurses, March 2004 Preliminary Findings. Rockville, MD: DHHS, Health Resources and Services Administration.)

General Washington population data for 2006 are from CLARITAS, a proprietary database of demographic estimates derived from Census and supplemental data sources.



# 7.8% 6.3% 5.7% Washington 1999 Washington 2004 Washington 2006 U.S. 2004

Percent of RNs Who Are Male

8.1%

#### **Number of RNs with Active** Licenses and Washington Addresses\* from 1999 to 2006

