

#### Community Wellness Talks

## Making Art Together at Home

Cal Dobrzynski









### **SDF 2019**

### Looking Forward

August 2019



All I'm asking each of yo do is to just open your e maybe a little bit more a welcome whoever is the your life and into their l

Neil Murphy The Gathering Place Participant

it is a necessity that we indentand, that we're not rent than anybody else.















## Change the environment to better suit us

66

-Natural History of the Senses

re: Frye Art Museum

### **Insights for communication**

- Face the person, direct eye contact Speak slowly and clearly
- Speak to the person, not about them
- Focus on the whole person
- Allow time and space for a response
- Speak in a relaxed manner

























### Artist inspired projects



Images: Getty Images


### Provoke conversation



## Making



## Man-Ray inspired photogram



Ford Motor Company Collection, Gift of Ford Motor Company and John C. Waddell, 1987

#### **Time Frame:**

- 45 Minutes

#### Materials:

- Spray bottle filled with water
- Sunlight and a warm day

#### Set Up:

- Find a location outside where you and the artist can sit comfortably, preferably in the shade (but make sure you have an area that has access to the sunlight)

- Bring sun-paper and spray bottle filled with water with you

- 5x7" blue light-sensitive paper (as many pieces as you would like!) \*\* keep the paper in the box until you are ready to expose it to sunlight - Objects the artist wants to place on the paper (you can find these outside!)

#### What is a Photogram?

A *photogram* is a photographic print [picture] made by laying objects onto photographic paper and exposing it to light. The technique of creating photographic prints without using a camera (photograms) is as old as photography itself - but emerged again in various avant-garde contexts in the early 1920s.

Artist Man Ray refined and personalised the technique to such an extent that the new prints eventually carried his name 'rayographs'.

#### Artist:

#### Man Ray (Emmanuel Radnitzky)

The influential American photographer and painter adopted the pseudonym Man Ray around 1909. He was a prominent artist during Dada and Surrealism. During his trip to Paris in 1921, Man Ray began to experiment with photography, and may have been introduced to the photogram by Tristan Tzara. He adopted the method and called his works "rayographs," photographic images composed of ordinary objects placed on photo sensitive paper exposed to light. He developed the solarization process which he used in his fashion photography. With the onset of World War II, he lived in California and concentrated on painting and making objects. He returned to Paris in 1951. Man Ray was one of the first artists to make photographs seen as important works of art, equal to that of painting and sculpture.

https://www.moma.org/artists/3716?locale=en&page=1 https://www.tate.org.uk/art/art-terms/p/photogram



Objects put down on paper to be exposed to the sun's rays.

Final work! This is what the page should look like once you have removed the objects and sprayed the sheet with water.





Images courtesy of Kline Galland





### Non-artist specific projects

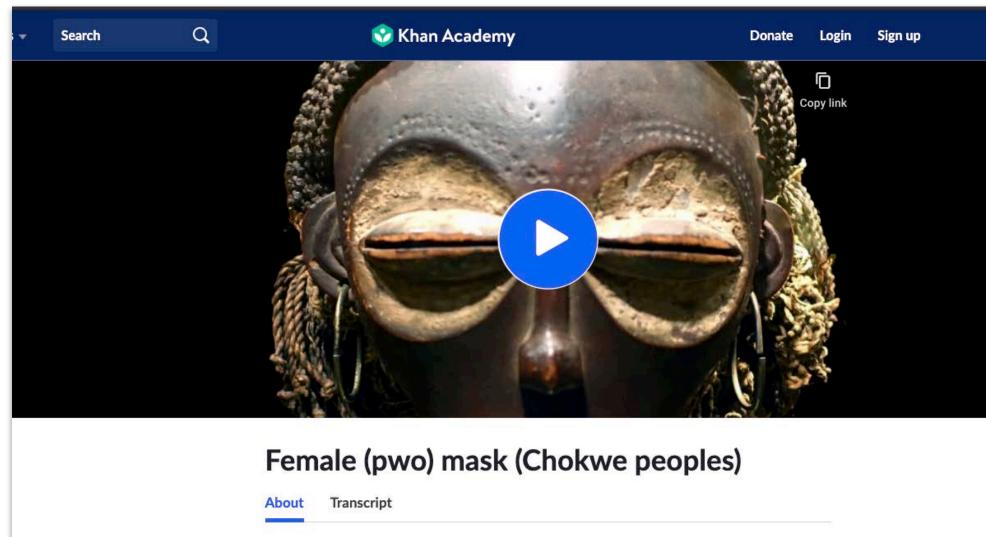


Uniformed Services University and the National Intrepid Center of Excellence



Khan Academy





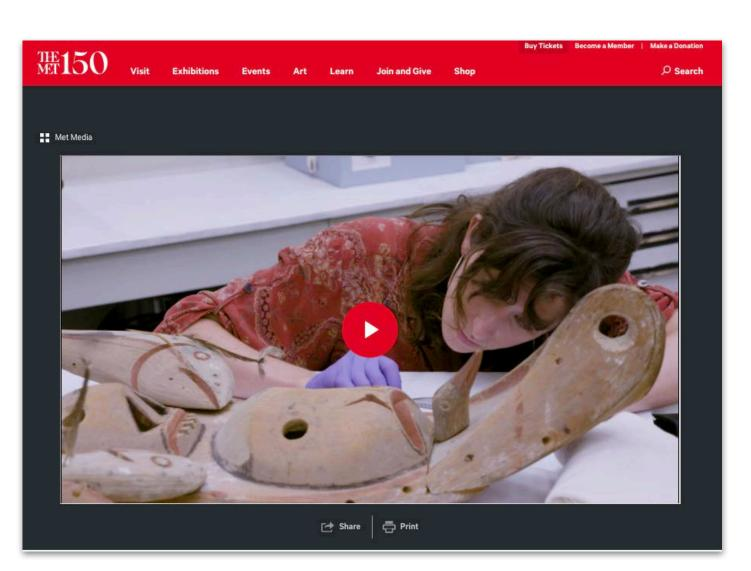
Female (pwo) mask, Chokwe people, Democratic Republic of Congo, early 20th century, wood, plant fiber, pigment, copper alloy, 39.1 cm high (Smithsonian National Museum of African Art) Speakers: Dr. Peri Klemm and Dr. Beth Harris . Created by Beth Harris and Steven Zucker.

Khan Academy

# Video: audio visual



#### The Met







## l am really, truly in love with myself right now!

-Resident, Kline Galland Memory Unit during mask making project

66







# Insights Tips

Plan for certain time of day

Provide 1-3 materials

Provide prompt if stuck (I have a ton!)

Engage the senses through a range of mediums, including audio, visual, textural objects

Ask questions along the way to engage in discussion

Mix up materials for each project!

### **Project Library**

2								
3	Project	Matisse, Collage	Project	Man Ray, Photogams, requires you to go outside**				
4	Materials	Pre cut shapes, glue sticks, modge podge, canvas or large sheets of paper to adhere	Materials	5x7' sun paper, natural materials you find outside				
5	Instructions	File Here	Instructions	link to a google doc				
6	Links / videos							
7		https://www.youtube.com/watc h?v=GN0ok0q8Hyc	Links / videos					
8		https://www.tate.org.uk/whats- on/tate-modern/exhibition/he nri-matisse-cut-outs		<u>https://www.inthein-between.</u> <u>com/man-ray-before-digital/</u>				
9		<u>https://www.moma.org/audio/</u> playlist/6/312		History of photograms: <u>https://www.youtube.com/wa</u> <u>tch?v=uNYisHIJMPI</u>				
10	Other artwork							
11		https://www.anothermag.com/ art-photography/gallery/3562/ matisse-and-his-collages/4	Other artwork	https://www.widewalls.ch/ph otogram-artists/				
12		https://www.moma.org/interac tives/exhibitions/2014/matisse /the-cut-outs.html						
13		https://www.anothermag.com/ art-photography/gallery/3562/ matisse-and-his-collages/6						
14								

### **Materials Library**

Project	Picasso, Scultupe (clay)
Materials	2 types of clay - soft and molding
Instructions	File Here
Links / videos	https://www.moma.org/colle ction/works/80934
	Audio: https://www.moma.org/audi o/playlist/19#tour-stop-415
	Longeer video but might be nice to watch with a few residents: <u>https://www.youtube.com/w</u> <u>atch?v=9gjM0BMJrrc</u>
	https://www.youtube.com/w atch?v=Nxes8pyHkJc
	https://www.history.com/thi s-day-in-history/pablo-picas so-born
Other artwork	

🗠 🛥 🖶 🟲 100% 🗸 \$ % .0 123 - Default (Ari							
fx							
	A	В	С	D			
1	Amazon	Size	Amount	Delivered?			
2	Strathmore sketch pad	9x12in	100 sheets	Delivered			
3	Strathmore pastel pad	9x12	24 sheets	Delivered			
4	Watercolor Pad	9x12	30 sheets	Delivered			
5	Bristol Board	11x17	25 sheets	Delivered			
6	Sun Activated Paper	5x17	40 sheets	Delivered			
7	Watercolor Postcards		45 sheets	Delivered			
8	Oil Pastels		24 colors	Delivered			
9	Soft modeling clay		10 Colors	Delivered			
10	Craft Glue sticks		3 pack	Delivered			
11	Mod podge		1 jar	Delivered			
12	Foam brushes		3 brushes	Delivered			
13	stencils			Delivered			
14	Markers		12 markers	Delivered			
15	gel <u>crayons</u>		12 crayons	Delivered			
16							
17	Michaels						
18	Wartercolor Tubes		24 tubes	Delivered			
19	acrylic paint		16 tubes	Delivered			
20	paint brushes			Delivered			
21	modeling clay			Delivered			
22	canvas panels		10 panels	Delivered			
23	Paper Mache Masks		3 packs	Delivered			
24	feathers			Delivered			
25	flowers			Delivered			
26	washi tape		3	Delivered			
27	Paint wells		3 wells	Delivered			
28	felt flowers			Delivered			
29	<u>1 shadow box</u>		1	Delivered			
30							
31							

• 

## The best thing is that you can be 100 and still paint!

### 66

-Resident, The Summit

Stay in-touch Cal Dobrzynski

Website: <u>caldoby.com</u>

Email: <u>caldobrzynski@gmail.com</u>